

Cawangan Perak Kampus Seri Iskandar

# e-Proceeding v-GOGREEN20203299 VIRTUAL GO-GREEN: CONFERENCE & PUBLICATION

Organiser : Research, Industrial Linkages, Community & Alumni Network (PJIM&A)

Co-organiser : Faculty of Architecture, Planning and Surveying (FSPU) & Centre for Post Graduate Studies (CGS)

Publication Date : 22. February 2021

# Virtual Go-Green Conference and Publication 2020 UNIVERSITI TEKNOLOGI MARA, PERAK BRANCH February 2021

Wan Nurul Fatihah Wan Ismail

Nazirul Mubin Mohd Noor

Noor Aileen Ibrahim

Noraini Johari

Jeyamahla Veeravagu

Hajah Norakmarwati Ishak

Sr Dr Anis Sazira Binti Bakri

Dr Izatul Farrita Mohd Kamar

Dr Kharizam Binti Ismail

Siti Hasniza Rosman

Dr Izatul Laili Jabar

Sr Nurul Fadzila Zahari

Sr Dr Irwan Mohammad Ali

Shazwan Mohamed Shaari

Ir Dr Amirul Bin Abd Rashid

Dr Anis Syazwani Binti Sukereman

Mohamad Haizam Mohamed Saraf

Sr Dr Muhammad Azwan Sulaiman

Assoc Prof Sr Dr Rohayu Ab Majid

Sr Dr Nor Nazihah Bt Chuweni

Sr Dr Alia Abdullah Saleh

Dr Nor Aini Salleh

Sr Nurul Sahida Fauzi

Sr Dr Natasha Khalil

Dr Ida Nianti Mohd Zin

#### Editors

Dr Junainah Binti Mohamad Nurulanis Ahmad @ Mohamed Jannatun Naemah Binti Ismam Najma Binti Azman

#### **Chief Language Editor**

Dr Hjh Shazila Abdullah

#### Language Editors

Dr Daljeet Singh Sedhu A/L Janah Singh Zarlina Mohd Zamari Mary Thomas Iza Faradiba Mohd Patel Farahidatul Akmar Awaludin Wan Faridatul Akma Wan Mohd Rashdi

#### **Panel of Reviewers**

Dr Asniza Hamimi Abdul Tharim Ar Iznnv Ismail Dr Azizah Md Aiis Ar Jamaludin Bin Hj Muhamad Ar Azman Bin Zainonabidin Sr Ts Dr Asmat Binti Ismail Dr Siti Norsazlina Haron Sr Dr Norazian Mohamad Yusuwan Dr Raziah Ahmad Dr Asmalia Che Ahmad Wan Norizan Wan Ismail Sr Dr Kartina Bt Alauddin Dr Norehan Norlida Bt Mohd Noor Assoc Prof Dr Siti Akhtar Mahayuddin Ts Siti Nur Aishah Mohd Noor Sr Dr Nor Suzila Lop Dr Hajah Norakmarwati Ishak Assoc Prof Gs TPr Dr Halmi Bin Zainol Dr Syed Ahmad Qusoiri Bin Syed Abdul Karim

Nur Idzhainee Hashim Sr Ts Dr Mohamad Ridzuan Bin Yahva Sr Gs Noraain Binti Mohamed Saraf Sr Dr Ani Saifuza Abd Shukor Ir Normadyzah Ahmad Sr Gs Dr Abdul Rauf Bin Abdul Rasam Norhayati Talib Sr Dr Raha Sulaiman Ts Dr Izham Abdul Ghani Dr Nur Huzeima Mohd Hussain Assof Prof Ts Norhafizah Abdul Rahman Dr Siti Rasidah Md Sakip Dr Muhamad Hilmi Mohamad @ Masri Dr Zakaria Hashim IDr Dr Nadiyanti Mat Nayan Sr Nurulanis Binti Ahmad @ Mohamed Gs Dr Nor Eeda Haji Ali Gs Dr Nor Hisham Bin Md Saman

**Graphic Designer** Farah Hanna Ahmad Fuad Mohamad Shahin Bin Shahdan

# **Main Committee**

# Virtual Go-Green Conference and Publication 2020

Advisor 1	: Prof Sr Dr Md Yusof Hamid, AMP
Advisor 2	: Assoc Prof Dr Nur Hisham Ibrahim
Chairman	: Sr Dr Asmalia Che Ahmad
Co-Chairman	: 1. Sr Dr Yuhainis Abdul Talib
	2. Sr Dr Haryati Mohd Isa
Treasurer	: Mohamad Haizam Mohamed Saraf
Secretary	: Noorliza Musa
Head of v-Conference	: Sr Dr Nor Suzila Lop
Head of e-Proceeding	: Dr Junainah Mohamad
Head of Scopus Indexed Journal	: Assoc Prof Gs Dr Mohd Fadzil Abdul Rashid
Planning Malaysia	
Journal (PMJ)	
Head of Scopus Indexed Journal	: Sr Dr Natasha Khalil
Malaysian Construction	
Research Journal (MCRJ)	
Head of Paper Reviewer	: Dr Asniza Hamimi Abdul Tharim

# **Committee Members**

Virtual Go-Green Conference and Publication 2020

# **E-Proceeding Paper Reviewer**

Noraini Md Zain Shafikah Saharuddin Nur Fatiha Mohamed Yusof Farrah Rina Mohd Roshdi

#### **E-Proceeding Formatting**

Nurulanis ahmad @ Mohamed Jannatun Naemah Binti Ismam Najma Binti Azman

## E-Proceeding Language Reviewer

Dr Hjh Šhazila Abdullah Dr Daljeet Singh Sedhu A/L Janah Singh Zarlina Mohd Zamari Dr Mary Thomas Iza Faradiba Mohd Patel Farahidatul Akmar Awaludin Wan Faridatul Akma Wan Mohd Rashdi Jeyamahla Veeravagu Wan Nurul Fatihah Wan Ismail Nazirul Mubin Mohd Noor Noor Aileen Ibrahim Noraini Johari Dr Hajah Norakmarwati Ishak

#### **Virtual Conference**

Norazlin Mat Salleh Shahela Mamter Mohd Esham Mamat Noor Anisah Abdullah @ Dolah Mohamad Tajudin Saidin Fairiz Miza Yob Zain Mohd Firdaus Zainuddin Farah Hanna Ahmad Fuad Mohamad Shahin Shahdan Mohd Asrul Hassin Registration Auditor Auditor Certificate & Conference Kit Logistic Logistic Promotion & Publicity Promotion & Publicity Liason Officer



Organiser: Research, Industrial Linkage Community and Alumni Network Office (PJIM&A) Universiti Teknologi MARA, Perak Branch, Seri Iskandar. Malaysia

Co-Organiser: Faculty of Architecture, Planning and Surveying (FSPU) and, Centre for Post Graduate Studies (CGS) Universiti Teknologi MARA, Perak Branch, Seri Iskandar. Malaysia



Copyright © Research, Industrial Linkage Community and Alumni Network Office (PJIM&A), Faculty of Architecture, Planning and Surveying (FSPU) and, Centre for Post Graduate Studies (CGS). All rights reserved. No part of this publication may be produced, stored in a retrieval system, or transmitted in any form or by means electronics, mechanical, photocopying, recording or otherwise, without prior permission in writing from the publisher

# THE INFLUENCE OF MALAYSIA'S COVID-19 MOVEMENT CONTROL ORDER (MCO) ON ENERGY CONSUMPTION FOR RESIDENTIAL AREAS IN PENINSULAR MALAYSIA

#### Nur Azfahani Ahmad<sup>1</sup>, Norazura Mizal Azzmi<sup>1</sup>

<sup>1</sup>Department of Building Surveying, Faculty of Architecture, Planning and Surveying, Universiti Teknologi MARA, Perak Branch, Seri Iskandar Campus, Seri Iskandar, 32610 Perak, Malaysia

#### Abstract

Malaysia is currently experiencing the global COVID-19 pandemic which has impacted the Government to initiate the Movement Control Order (MCO). This order has commenced for several months (since March 2020) as a safety measure for the people in eliminating the spread of the virus. During this time, all sectors in Malaysia have been obligated to shut-down their operations and people were strictly advised to remain in their houses. Nevertheless, this enforcement has led to higher energy demands during the lock-down since people are staying at home 24-hours per day. Consequently, this paper investigates the pattern of energy consumption for residential areas by collecting information from over 100 families throughout Peninsular Malaysia. Selected households were chosen from each state in Peninsular Malaysia through random sampling and empirical analysis were obtained based on types of appliances and duration of use. The results showed that the level of energy consumption hikes by 20% to 50% since people used their domestic electrical appliances more than usual. This study has proven that energy consumption levels have significantly increased during the MCO

Keywords: energy consumption; movement control order; peninsular malaysia; residential areas

# **1.0 INTRODUCTION**

Malaysian Movement Control Order (MCO) started on 18th March 2020 (Bunyan, 2020) due to the numbers of increasing cases of COVID-19 in Malaysia. In order to curb the spread of the virus, many sectors, including government institutions, schools and universities, were obligated by the Malaysian Government to hold down their operation immediately in order to stop the spread of the virus (Charles, 2020). Due to this scenario, many people have been staying inside their homes doing many sorts of activities by using electrical appliances, a new revolution of work concept known as Work From Home (WFH) was introduced and face-to-face classes have been replaced with virtual classes (NST, 2020). Eventually, all of these activities lead to the increasing demand of electricity in domestic sectors and many homes have experienced increasing electricity bills (TNB, 2020). This is supported by the Tenaga Nasional Berhad (TNB) CEO, that has reported the hikes of energy production for domestic sectors from 20% per capita to 50% per capita during the duration of MCO (TNB, 2020). Therefore, this research obtains an empirical study that compiled the pattern of electricity consumption for residential homes throughout Peninsular Malaysia during the MCO's period.

# 2.0 ENERGY CONSUMPTION: THE CASE OF MALAYSIA

Energy is essential to all human activities and indeed is critical to social and economic development. However, during MCO, the consumption of energy has increased since people have been staying at home 24-hours every day (NST, 2020) leading to an overdependence on electrical appliances, for instance computers, television, air-conditioning system and cooking appliances. This is influenced from the activities performed in the residentials. In addition, the

increased consumption of electricity is an indication of the increased energy production from fossil fuels resources (TNB, 2020). This will lead to an extreme usage of national energy resources that may affect the government's fiscal energy sector (Ahmed, et al., 2017).

Government of Malaysia has taken some initiative to curb this issue as continuous demand of electricity during MCO and post-MCO period may deplete the country's resources. Since the residential sector is the third largest energy consumer in Malaysia (TNB, 2020), the Government Transformation Master Plan (GTMP) has promoted productive use of energy consumption to promote energy efficiency in the built environment (KeTTHA, n.d.). Energy saving is an initiative to reduce the energy consumption at home by using less energy, minimising the application of electrical devices or reducing the amount of services used in a house (Hassan, et al., 2014). By improving the way of energy usage in a house, it could lead to energy efficiency and resulting in reduced utility bills (Nino & Mario, 2019).

Ultimately, building consumers need to know in detail about the level of energy consumption in the house, the amount of electricity used, the duration of usage and the tariff rate (per KWh) that impacted the monthly electricity bills. With adequate knowledge and awareness, energy can be saved during critical times, like in MCO and utility bills can be reduced.

# 3.0 RESEARCH METHODOLOGY

The aim of this research is to identify the pattern of electricity consumption in residential areas in Peninsular Malaysia during MCO. The methodology used is based on a random sampling process that involves 100 respondents from families living in 4 zones of Peninsular Malaysia, namely (i) North Zone, (ii) South Zone, (iii) East Zone and (iv) West Zone. Data were gathered and compiled through an online survey that involves the compilation of (i) types of appliances in every home and (ii) the duration of usage of these appliances. Then, an analytical analysis was obtained by identifying the level of consumption rate (W/h) for every hour in these homes with a power load table. Finally, the patterns of electricity consumption were compiled and presented through bar charts that indicate the level of consumption of families from these 4 zones (see Figure 1).



Figure 1: The methodology process of the research

# **4.0 DATA COLLECTION**

From the survey obtained from March to May 2020, it was found that the electrical appliances were used from 6 am in the morning, but extensive electricity consumption was found between (i) 8 am to 5 pm during the day, and (ii) between 8 pm to 10 pm at night. Apart from these two periods, the consumption of electricity decreased and was inactive. In most homes, significant electrical appliances such as kitchen appliances (e.g.: electric kettle, rice cookers), water dispenser and washing machine were extensively used in the morning. Later in the day (after 9 am onwards), appliances such as television, air-conditioning system, hand phone chargers, computers and printers were used extensively. This is possibly due to the Work From Home and Online Classes session during MCO. At night time, light bulbs, television, fans, air-conditioning system and night lamps were used extensively (refer Table 1).

No	Electrical Appliances	Duration of usage	Percentage (%)*	Overall (kW)/ho me*
1	Kitchen Appliances (Electric Kettle,	6 am – 8 am, 12 pm – 2 pm,	90	>4.00
	Rice Cooker, etc)	6 pm – 8 pm		
2	Washing Machine, Water	6 am – 8 am	76	1.200
	Dispenser			
3	Air-conditioning System, Fans	9 am – 5 pm, 8 pm – 3 am	64	>4.00
4	Television	9 am – 5 pm, 8 pm – 10 pm	89	0.800
5	Hand phone Chargers	5 pm – 12 pm	57	0.510
6	Computers and Printers	9 am – 5 pm	78	2.254
7	Light bulbs	8 pm – 6 am	97	2.288
8	Night Lamps	10 pm – 6 am	51	0.360

Table 1: Duration of usage for electrical an	ppliances at Malaysian homes (during MCO)

\*From the survey of 100 families in Peninsular Malaysia

An analytical analysis was conducted in order to identify the level of consumption rate (W/h) for every hour in these homes using a power load table (see Figure 2) for the 4 zones in Peninsular Malaysia, (i) North Zone (Perak, Kedah, Penang and Perlis), (ii) South Zone (Negeri Sembilan, Malacca and Johor), (iii) East Zone (Pahang, Kelantan and Terengganu) and (iv) West Zone (Selangor and Kuala Lumpur). The data were compiled for 100 families of each zone by using random sampling and are presented by using bar charts.




Figure 2: The power load table used for the data collection stage

#### (i) North Zone

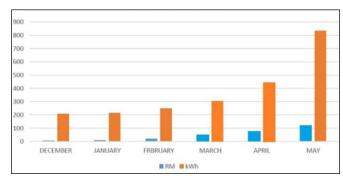


Figure 3: The electricity consumption for North Zone of Peninsular Malaysia

According to Figure 3, electricity consumption statistics for 100 families before MCO period (December to February) for the North zone states were the lowest electricity consumption statistics per month from the rest of the recorded months which, averaging between 200 to 250 kWh with utility bills between MYR 10 to MYR 30 only. However, during the MCO months (March to May), the electricity consumption increased between 300 to 820 kWh with utility bills hike between MYR 50 to MYR 150, resulting in a 50% increase of the overall electricity consumption for these families.

#### (ii) South Zone

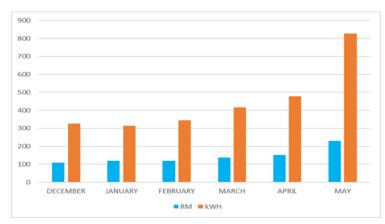
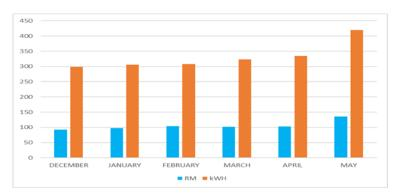


Figure 4: The electricity consumption for South Zone of Peninsular Malaysia

According to Figure 4, electricity consumption statistics for 100 families before MCO period (December to February) for the South zone states were the lowest electricity consumption statistics per month from the rest of the recorded months averaging between 300 to 340 kWh with utility bills between MYR 100 to MYR 130 only. However, during the MCO months (March to May), the electricity consumption statistics increased between 400 to 830 kWh with utility bills hikes between MYR 150 to MYR 230, resulting in a 40% increase of the overall electricity consumption for these families.



#### (iii) East Zone

Figure 5: The electricity consumption for East Zone of Peninsular Malaysia

According to Figure 5, electricity consumption statistics for 100 families before MCO period (December to February) for the East zone states were the lowest electricity consumption statistics per month from the rest of the recorded months, averaging between 280 to 310 kWh with utility bills between MYR 90 to MYR 110 only. However, during the MCO months (March to May), the electricity consumption statistics increased between 320 to 420 kWh with utility bills hikes between MYR 120 to MYR 140, resulting in a 20% increase of the overall electricity consumption for these families.

#### (iv) West Zone

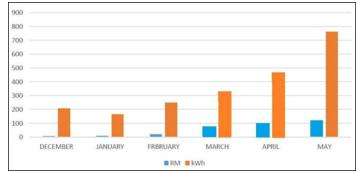


Figure 6: The electricity consumption for West Zone of Peninsular Malaysia

According to Figure 6, electricity consumption statistics for 100 families before MCO period (December to February) for the West zone states were the lowest electricity consumption statistics per month from the rest of the recorded months averaging between 200 to 250 kWh with utility bills between MYR 10 to MYR 30 only. However, during the MCO months (March to May), the electricity consumption statistics increased between 310 to 780 kWh with utility bills hikes between MYR 50 to MYR 110, resulting in a 50% increase of the overall electricity consumption for these families.

# **5.0 THE DISCUSSION**

The results from Figure 3 to Figure 6 show that electricity consumption for the 4 zones in Peninsular Malaysia most likely increased during the implementation of MCO, demonstrating a 50% higher electricity consumption for the three zones, which are North, South and West zones. Meanwhile, for the East zone, the electricity consumption increased about 20%. Analytical analysis for the data collection stage lists out all electrical appliances used in a house of 100 families and users in the east zone used less than other families in the North, South, and West zone (see Figure 5). One of the factors contributing to this trend is due to the majority of B40 income earners for the East zone respondents. According to the Department of Statistics Malaysia (Shariman, 2020), Kelantan, Terengganu and Pahang states in the East zone have high B40 income earners with the rate of 32.6%, 29.4% and 26.7% respectively. It significantly influenced the electricity consumption pattern since the lower income groups do not have many electrical appliances in their houses. Therefore, the electricity consumption in the East Zone is slightly lower than the other zones. However, the reading is still increasing during MCO.

#### **6.0 CONCLUSION**

According to the results discussed in Section 5 and 6, it is proven that during MCO, the consumption of electricity in the residential areas for Peninsular Malaysia increased from 20% to 50% throughout the country and has affected the electricity bills to increase as well. Most of the people are working from home and have extensively used all electrical appliances in the house. The use of low efficiency or inefficient electrical appliances in a longer duration gives a significant impact on energy consumption thus making the electricity bill higher.

# REFERENCES

Ahmed, M. S., Mohamed, A., Homod, R. Z., Shareef, H., & Khalid, K. (2017). Awareness on energy management in residential buildings: A case study in Kajang and Putrajaya. Journal of Engineering Science and Technology, 12(5), 1280–1294.

- Charles Hector (2020) Coronavirus: Special task force maybe but not National Security Council – should assist health ministry says Aliran. Retrieved from https://aliran.com/civilsociety-voices/coronavirus-special-taskforce-maybe-but-not-national-security-councilshould-assist-health-ministry/
- Hassan, J. S., Zin, R. M., Majid, M. Z. A., Balubaid, S., & Hainin, M. R. (2014). Building energy consumption in Malaysia: An overview. Jurnal Teknologi, 70(7), 33–38. https://doi.org/10.11113/jt.v70.3574
- John Bunyan (2020) PM: Malaysia under movement control order from Wed until March 31, all shops closed except for essential services says Malay Mail. Retrieved from https://www.malaymail.com/news/malaysia/2020/03/16/pm-malaysia-in-lockdown-from-wed-until-march-31-all-shops-closed-except-for/1847204
- Ministry of Energy, Green Technology and Water (KeTTHA) (n.d.). Green Technology Master Plan 2017-2030, Retrieved from https://policy.asiapacifice.pergy.org/sites/default/files/Green%20Technology%20Master%2

https://policy.asiapacificenergy.org/sites/default/files/Green%20Technology%20Master%2 0Plan%202017-2030.pdf

- New Straits Times. (2020, April 16) The Work From Home Revolution. Retrieved from https://www.nst.com.my/news/nation/2020/04/584802/work-home-revolution
- Nino Di Franco & Mario Jorizzo. (2019). Efficiency, Energy Saving, and Rational Use of Energy: Different Terms for Different Policies, November 27, Retrieved from Intechopen: https://www.intechopen.com/books/innovation-in-energy-systems-new-technologies-for changing-paradigms/efficiency-energy-saving-and-rational-use-of-energy-different-termsfor-different-policies

Shahriman Haron (2020) Pendapatan dan Perbelanjaan Isi Rumah M40 dan B40 Mengikut Negeri, Retrieved from

https://dosm.gov.my/v1/uploads/files/6\_Newsletter/Newsletter%202020/DOSM\_BPHPP\_3 -2020\_Siri\_28.pdf Pejabat Perpustakaan Librarian Office

Universiti Teknologi MARA Cawangan Perak Kampus Seri Iskandar 32610 Bandar Baru Seri Iskandar, Perak Darul Ridzuan, MALAYSIA Tel: (+605) 374 2093/2453 Faks: (+605) 374 2299





Prof. Madya Dr. Nur Hisham Ibrahim Rektor Universiti Teknologi MARA Cawangan Perak

Tuan,

# PERMOHONAN KELULUSAN MEMUAT NAIK PENERBITAN UITM CAWANGAN PERAK MELALUI REPOSITORI INSTITUSI UITM (IR)

Perkara di atas adalah dirujuk.

2. Adalah dimaklumkan bahawa pihak kami ingin memohon kelulusan tuan untuk mengimbas (*digitize*) dan memuat naik semua jenis penerbitan di bawah UiTM Cawangan Perak melalui Repositori Institusi UiTM, PTAR.

3. Tujuan permohonan ini adalah bagi membolehkan akses yang lebih meluas oleh pengguna perpustakaan terhadap semua maklumat yang terkandung di dalam penerbitan melalui laman Web PTAR UiTM Cawangan Perak.

Kelulusan daripada pihak tuan dalam perkara ini amat dihargai.

Sekian, terima kasih.

#### **"BERKHIDMAT UNTUK NEGARA"**

Saya yang menjalankan amanah,

Setuju.

PROF. MADYA DR. NUR HISHAM IBRAHIM REKTOR UNIVERSITI TEKNOLOGI MARA CAWANGAN PERAK KAMPUS SERI ISKANDAR

SITI BASRIYAH SHAIK BAHARUDIN Timbalah Ketua Pustakawan

nar